



Corporate Presentation 1H 2021 Update



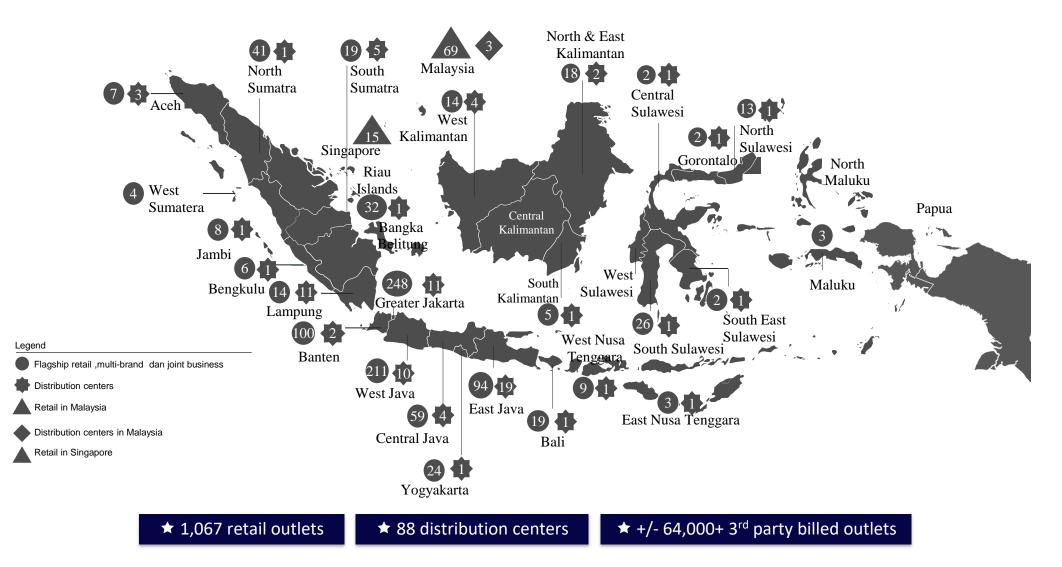
Erajaya Today

Erajaya Journey

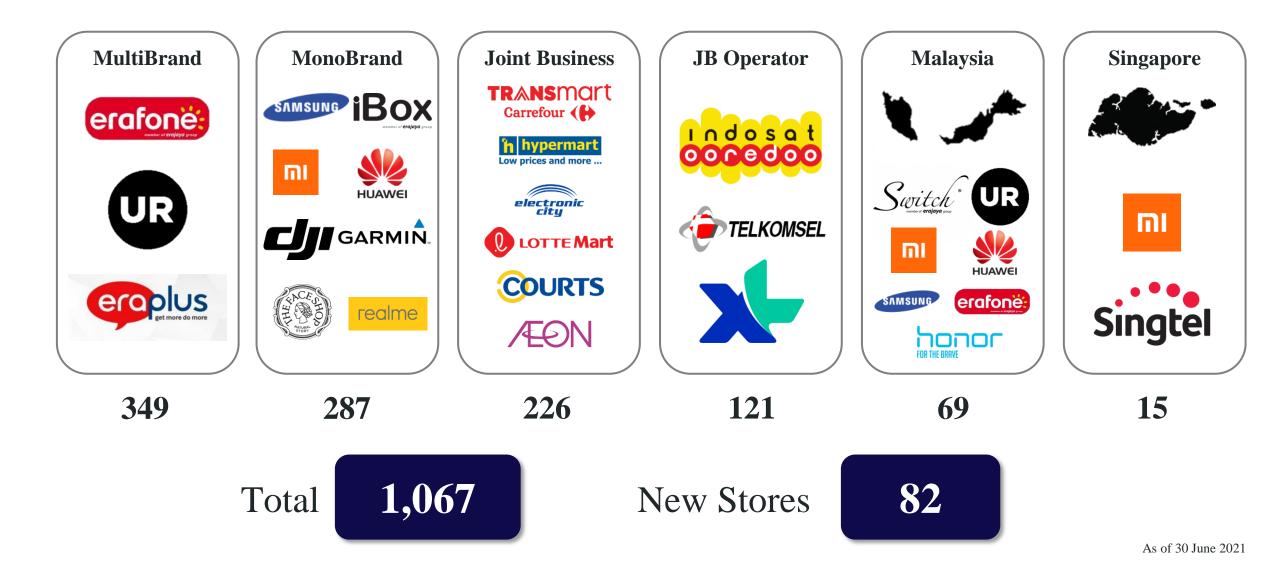


Regionwide Omnichannel Network

Map of operations (as of 30 June 2021)



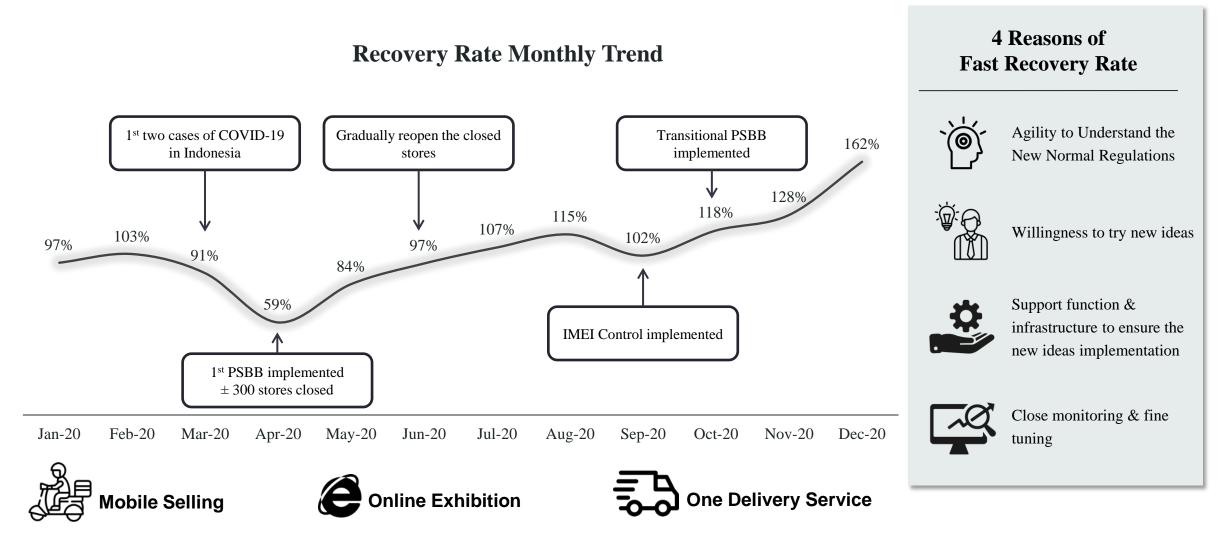
Our Stores





1H 21 Business Update

Overcame Challenging COVID-19 Situation in 2020 with New Strategies



Digital Solution During Pandemic

Mobile Selling and EraXpress, a new way of shopping for better experience





New Way of Shopping

Mobile Selling

E-catalog for product and promo information with WA number attached

EraXpress

3 hours delivery services directly from our frontliners to give a full experience for customers


Click & Pick-up

Optional way for customers to grab their ordered products from online channel directly to our nearest stores

Online Channel Activity Through Events & Promotions

E-commerce Market Penetration

Actively extending our online presence through e-commerce markets.



Online Exhibition

Focusing promotions through online channels.



2021 Events & Highlights

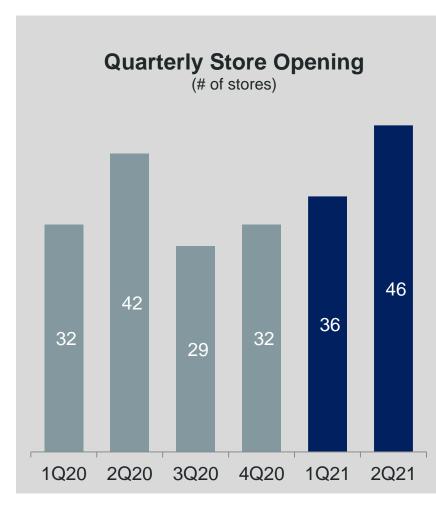


The Face Shop Indonesia opens Its First Flagship Store • Eratone new CRP Concept expansion (12 stores as of June)

Beli Samsuna Pasti Untunc

Store Expansion

Continue to expand our channel in 2020 and 2021





Erafone @ Ponorogo



UR @ Medan



Ibox @ MOG



Garmin @ Medan



The Face Shop @ GI



Mi Store @ Mojokerto



SES @ Beach Walk Bali



Huawei @ MKG



Erafone @ Lombok

Collaborative Approach to Expand Retail Footprint

'Erafone Cloud Retail Partner' as an opportunity for individual investors to become our family. (12 Stores as of 30 June 2021)



Erafone CRP @ Cilacap



Erafone CRP @ Malang S.Parman



Erafone CRP @ Gejayan Yogyakarta

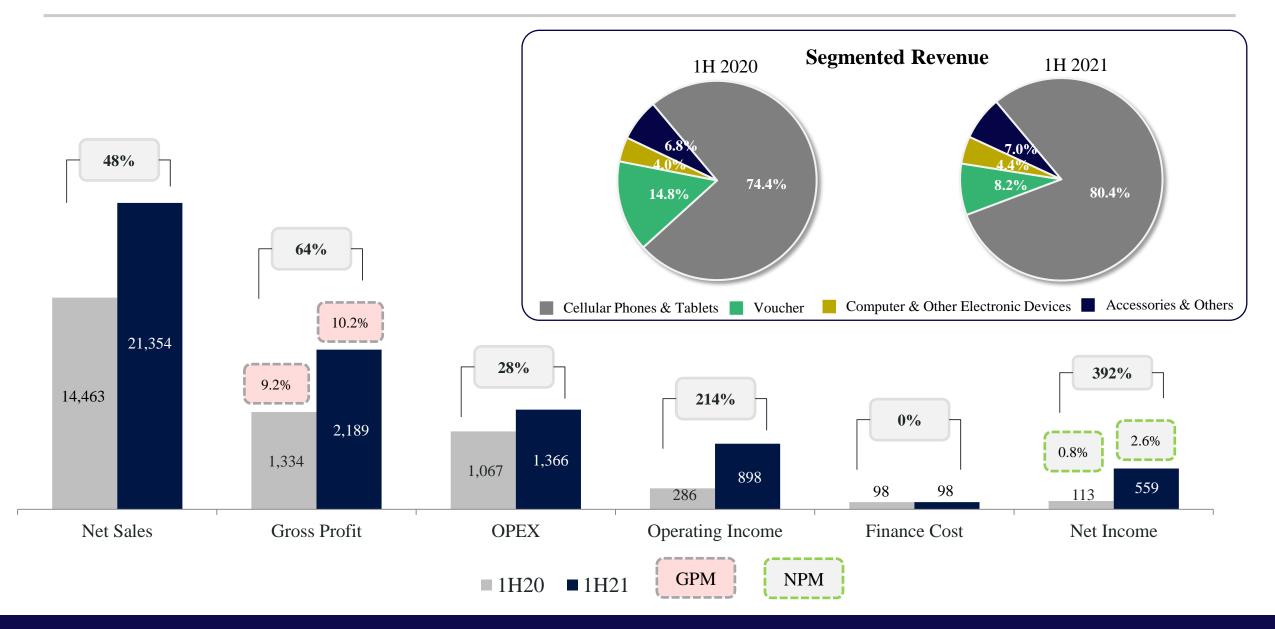


Erafone CRP @ Malang Suhat



Financial Highlights

1H 2021 Financial Highlights



Highlighted Ratio

Erajaya has become more efficient in managing cash, thanks to improving inventory.

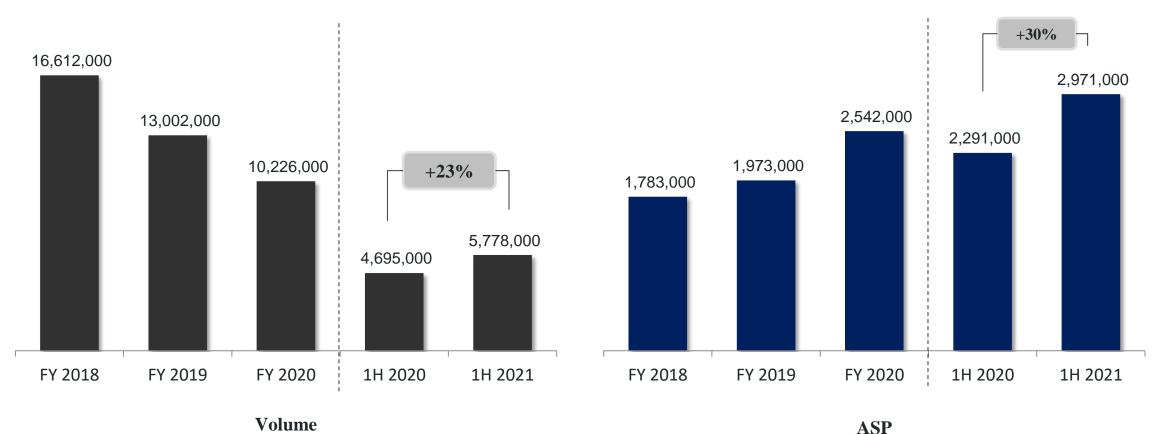
Description	Jun-20	Jun-21
Net Debt (IDR billion)	446	2,788
Net Working Capital (IDR billion)	2,359	2,406
Net Debt/Equity	0.09	0.47
Net Working Capital/Net Sales	16.3%	11.3%
ROCE	4.1%*	10.8%*
* 6 months period		
Average Inventory days	48	38
Average Trade Receivable days	12	7
Average Trade Payable days	22	16

37

30

Cash Conversion Cycle (CCC)

Handset Volume & Average Selling Price



Expressed in Units

Expressed in IDR

Thank you