


Corporate Presentation

Full Year 2021 Performance







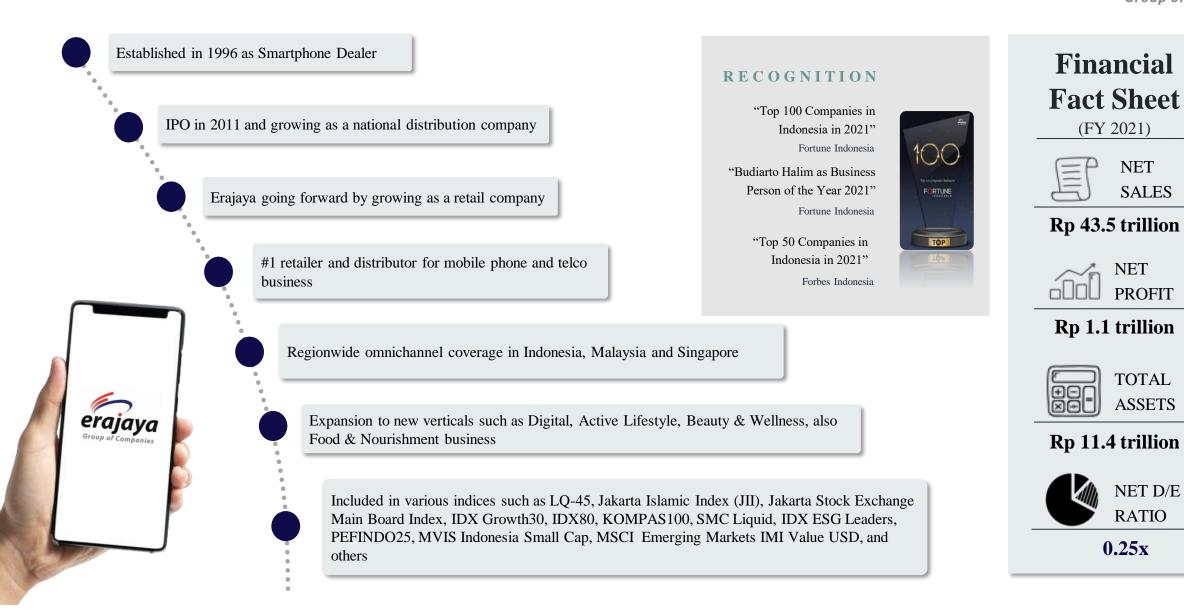
ERAJAYA TODAY

Erajaya Journey



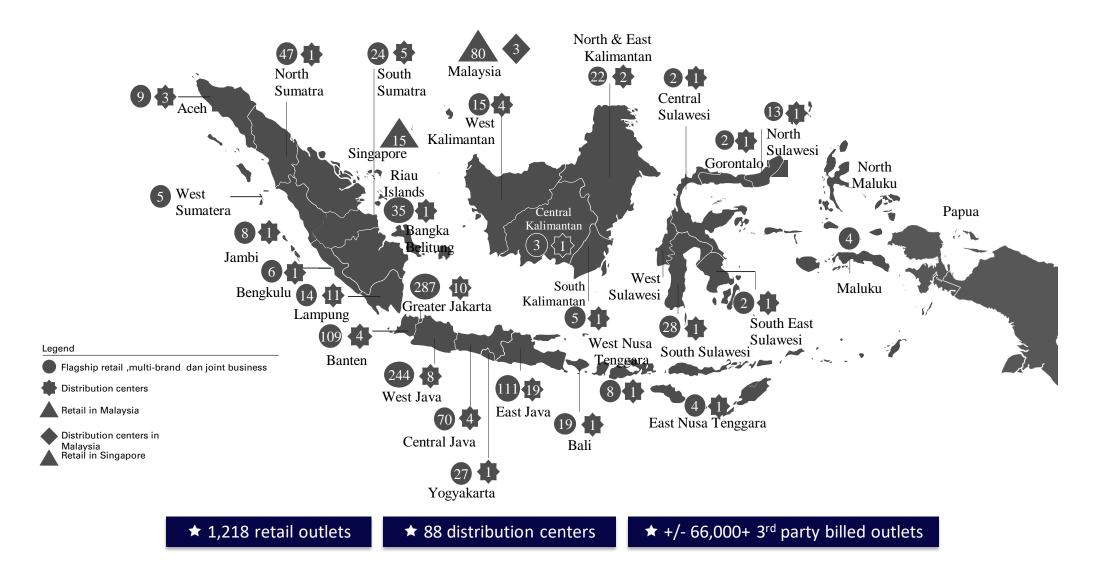
NET

SALES



Regionwide Omnichannel Network – Store Rollout in 2021





Erajaya Onward – New Business Initiatives









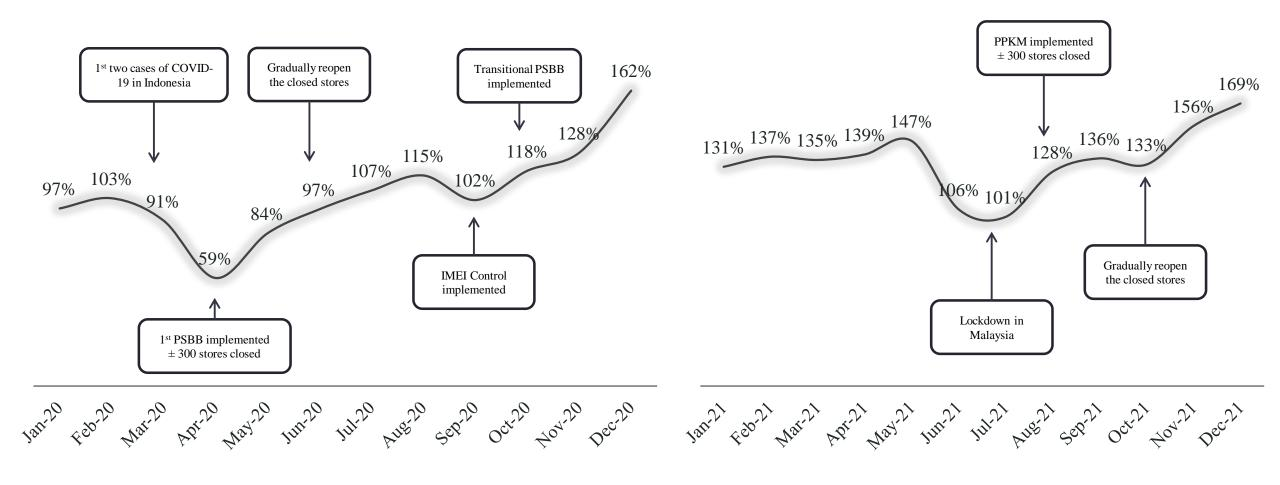
FY 21 BUSINESS UPDATE

Momentum in Pandemic Situation in 2020 & 2021



Recovery Rate Monthly Trend FY 2020

Recovery Rate Monthly Trend FY 2021



Digital Solution - a new way of shopping for better experience

erafone

+62 877 3018 88

+62 877 3018 88







How Can We Reach Our Customers?

Mobile Selling

E-catalog for product and promo information with WA number attached

• EraXpress

3 hours delivery services directly from our frontliners for better experience

• Click & Pick-up

Optional way for customers to grab their ordered products from online channel directly to our nearest stores

Virtual Exhibition

Drive our events through online platforms to maintain and strengthen customer relationship

Online Channel Activity & Brand Awareness Campaign





E-commerce Market Penetration

Actively extending our online presence through e-commerce markets.

Brand Campaign

Actively reaching out our total of **1.7M+ followers** in social media through campaign both online & offline









GARMIN



Store Expansion – Aggressive Store Opening with 289 New Stores

Continue to expand our 'Erafone Cloud Retail Partner' program by having 20 stores opened in 2021

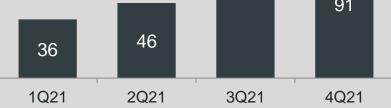


Erafone Cloud Retail Partner @ Gejayan



Paris Baguette @Senayan City

Quarterly Store Opening (# of stores) 116 91









Paris Baguette @ Astha



Samsung @ Jember Roxy Square



Urban Republic @ Astha



JD Sport @ MKG*

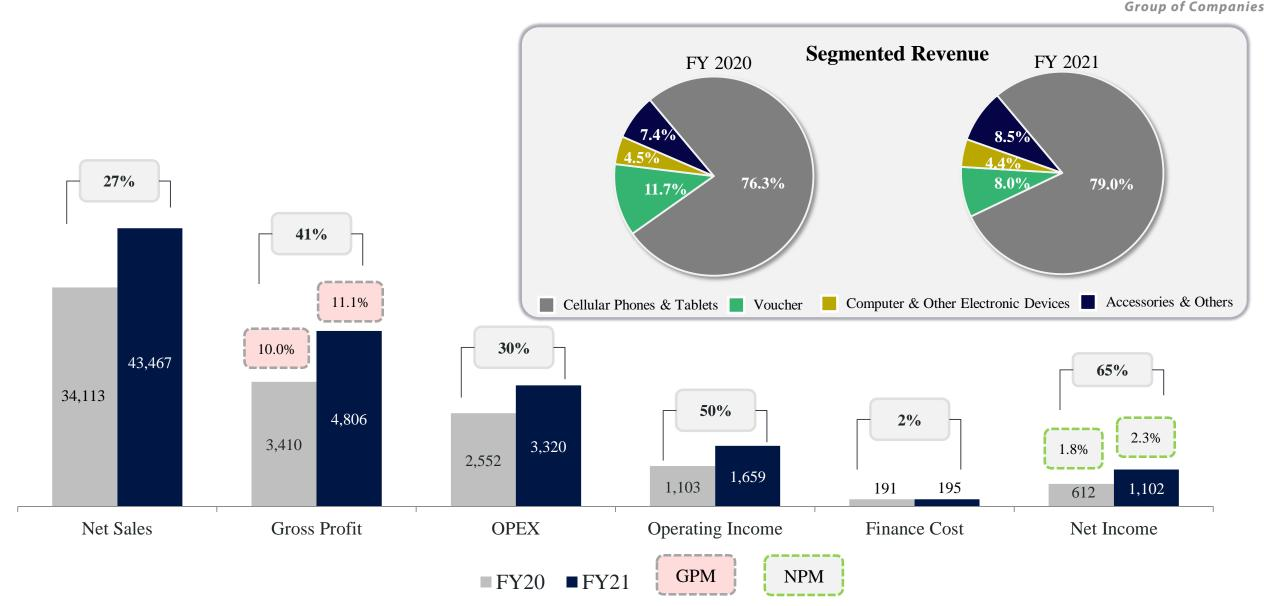






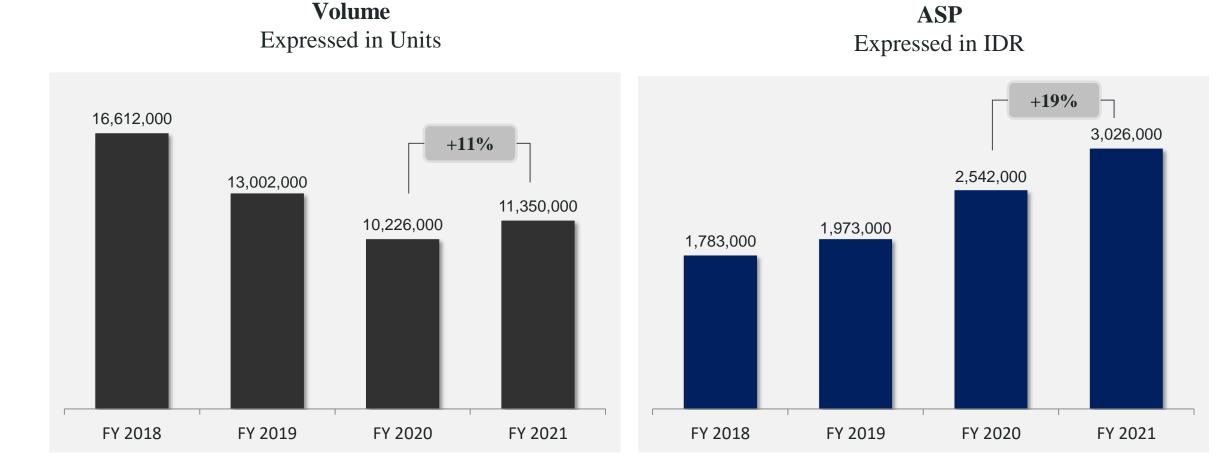
FINANCIAL HIGHLIGHTS

FY 2021 Financial Highlights – Rp 1 Trillion Profit Achieved





Description	Dec-20	Dec-21
Net Debt (IDR billion)	284	1,648
Net Working Capital (IDR billion)	2,404	2,345
Net Debt/Equity (x)	0.05	0.25
Net Working Capital/Net Sales (%)	7.0%	5.4%
ROCE (%)	14.1%	20.0%
Average Inventory days	41	33
Average Trade Receivable days	11	7
Average Trade Payable days	21	17
Cash Conversion Cycle (CCC)	31	23



Volume & Average Selling Price



Thank you